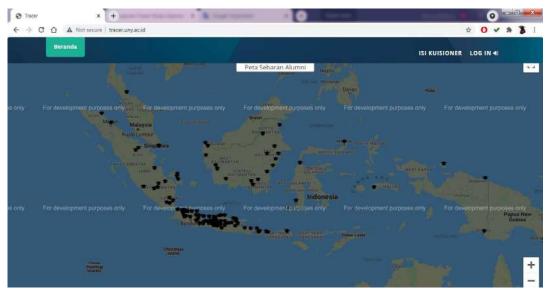

Contents

ME	CHANISM	1
1.	Bachelor of Communication	2
TH	E RESULT	21
A	A. Sources of Tuition Funding	21
B	3. Percentage of Graduates Working or Entrepreneur	21
C	2. Percentage of Time to Find A Job	22
D	D. Waiting Time for Graduates to Get Jobs	22
E	E. How Graduates Get Jobs	23
F	5. Correlation of Field of Study with Work	23
G	G. Compatibility of Education Level with Graduates' Jobs	24
H	I. Type of School/Company/Institution Where Alumni Work	24
I.	. Graduate User Satisfaction	25
CON	NCLUSION	25

MECHANISM

Tracer study at the Faculty of Social Science, UNY, is carried out in stages. Since 2018 tracer studies have started to be carried out online by utilizing applications offered by Google, namely Google Forms that can be accessed through the faculty website in distributing questionnaires. Furthermore, starting in 2020, the search for tracer study alumni of the Faculty of Social Science, UNY, will migrate through the information system developed by UPT ICT UNY (accessible: http://tracer.uny.ac.id/). The system is managed by the university. The appearance of the system is shown in the following figures.





1. Bachelor of Communication

The number of BCOMM alumni who complete tracer study survey was **66 people**.

			Selamat datang Ilmu Komunikasi. 🗇 Log out		
limu Komunikasi Ilmu Komunikasi 👻	Mata Alumei				
Report ~ Rekap Quisioner Lapotan Pencarian Rekap Alumni Saran	No Kode II Program StudijKode) 1 41914 Ilmu Komunikasi - S1	Search: Jumleh Alumni 66	Copy CSV Excel PDF Print Detail Detail Previous 1 Next.		
	E Data Quitikiner	TAN PENDIDIKAN DÁN PENGALAMAN			
Rekap Quisioner Laporan Pencarian Rekap Alumni	🖵 Data Quitsioner	A STUDI DENGAN KERJA			
mu Komunikasi + Report + Rekap Quisioner Laporan Pencarian	Data Quitsioner A. BIAYA B. PEKERJAAN C. KEGIA D. PEKERJAAN DAN KOMPETENSI, HUBUNGAN ANTARA	A STUDI DENGAN KERJA	PEMBELAJARAN		
nu Komuzikasi - Report - Laporan Pencarian Rekap Alumni	Data Quitaioner A. BIAYA D. PEKERJAAN C. KEGM D. PEKERJAAN DAN KOMPETENSI, HUBUNGAN ANTARA :: Pilih Fakultas :: Y Titler Prodi	A STUDI DENGAN KERJA	PEMBELAJARAN Tahun 🗸 🔍 Q.Cari		
nu Komuzikasi - Report - Laporan Pencarian Rekap Alumni	Data Quisioner A. BIAYA D. PEKERJAAN C. KEGIA D. PEKERJAAN DAN KOMPETENSI, HUBUNGAN ANTAR : Pilih Fakultas :: Y Titer Prod. Biaya	A STUDI DENGAN KERJA	PEMBELAJARAN Tahun - Q. Cari Jumlah		
eport v Rekap Quisioner Laporan Pencarian Rekap Alumni	Data Quisioner A. BIAYA B. PEKERJAAN C. KEGM D. PEKERJAAN DAN KOMPETENSI, HUBUNGAN ANTARA Pilih Fakultas :: Titler Prodi Biaya Biaya Biaya Sendiri / Keluarga	A STUDI DENGAN KERJA	PEMBELAJARAN Tahun - Q Can Jumlah 40		
teport v Rekap Quisioner Laporan Pencarian Rekap Alumni	Data Quitsioner A. BIAYA B. PEKERJAAN C. REGA D. PEKERJAAN DAN KOMPETENSI, HUBUNGAN ANTAR Pilh Fakultas :: Miter Prodi Biaya Biaya Sendiri / Keluarga Beasiewa ADIK	A STUDI DENGAN KERJA	PEMBELAJARAN Tahun V Q Cari Jumlah 40 0		
teport v Rekap Quisioner Laporan Pencarian Rekap Alumni	Data Quitsioner A. BIAYA B. PEKERJAAN C. KEGM D. PEKERJAAN DAN KOMPETENSI, HUBUNGAN ANTAR Pilih Fakultas : Yilter Prodi Biaya Biaya Sendiri / Keluanga Biaya Sendiri / Keluanga Beasiswa ADIK Beasiswa Kartu Indonesia Pintar / BIDIKIMISI	A STUDI DENGAN KERJA	PEMBELAJARAN Tahun V Q Çari Jumlah 40 0 15		
nu Komuzikasi - Report - Laporan Pencarian Rekap Alumni	Data Quitsioner A. BIAYA B. PEKERJAAN C. KEGA D. PEKERJAAN DAN KOMPETENSI, HUBUNGAN ANTARA D. PEKERJAAN DAN KOMPETENSI	A STUDI DENGAN KERJA	PEMBELAJARAN Tahun V Q Car Jumlah 40 0 15 15 1		

THE RESULT

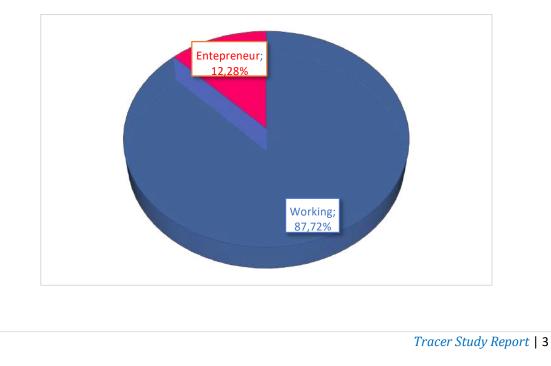
A. Sources of Tuition Funding

The source of tuition financing is mostly from their own costs (60.6%), while others come from scholarships (39.3%), with the percentage distribution as shown in the diagram:

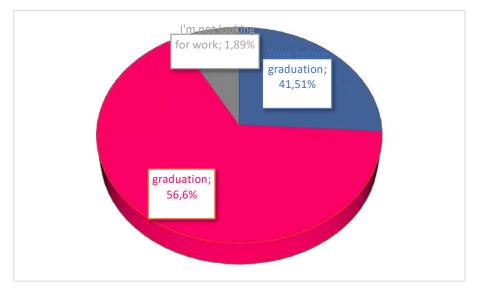


B. Percentage of Graduates Working or Entrepreneur

Most of the graduates of the BCOMM study program are working. Based on the survey results, 87.72% of graduates from study programs continue to work and the remaining 12.28% are entrepreneurs.



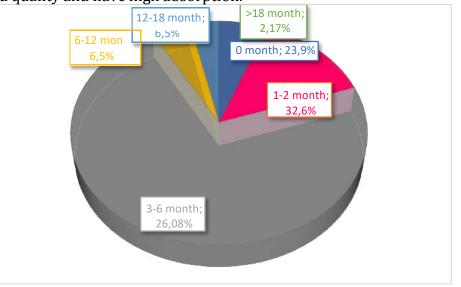
C. Percentage of Time to Find A Job



The majority of graduates find work after graduation.

D.Waiting Time for Graduates to Get Jobs

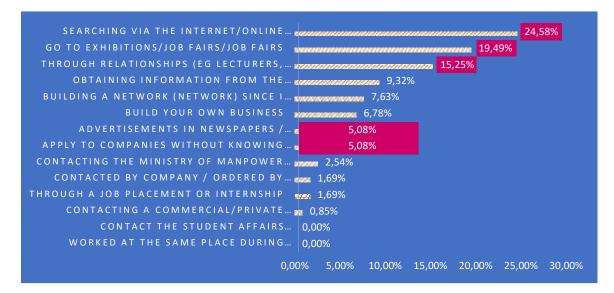
The average waiting time for graduates to get their first job after graduation is about 2 months. Based on the survey results, 56.5% of respondents got permanent work for less than three months and 26.08% of respondents got permanent work within 3 to 6 months. These results indicate that alumni of BCOMM have good quality and have high absorption.



Tracer Study Report | 4

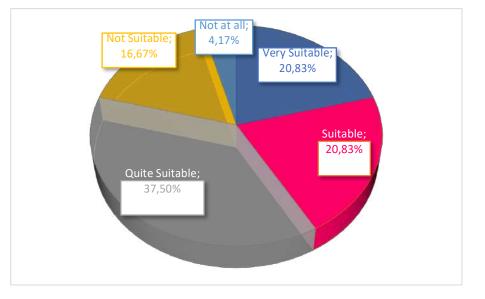
E. How Graduates Get Jobs

Methods used by graduates to get a job very diverse. Based on the survey results, the majority of graduates get job information through mass media/internet as much as 24.58% and job fair about 19.49%.



F. Correlation of Field of Study with Work

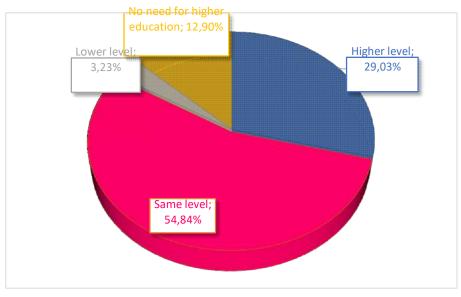
Alumni of BCOMM work in accordance with the field of science pursued during their studies. This is evidenced by the survey results that 79.16% of the fields of knowledge taken by graduates are correlated with their work



Tracer Study Report | 5

G. Compatibility of Education Level with Graduates' Jobs

The level of education taken by graduates is mostly in accordance with their work (54.84%), but some are higher (29.03%) or lower (3.23%), as shown in the diagram:



H. Type of School/Company/Institution Where Alumni Work

Most of the alumni BCOMM work in local/territory private company with 35.1% respondets. Based on the survey results, 30.7% of respondents work in government agencies including BUMN, state schools and univesities. Based on the survey results, 21.6% respondents work in national private company including state schools and universities.

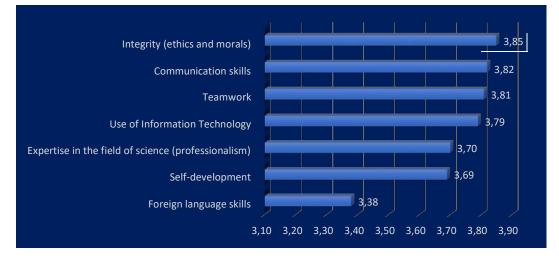


I. Graduate User Satisfaction

The result of user satisfaction survey was described and converted into categories according to the following table.

Score Interval	Score	Category
$X \ge Mi + 1.Sbi$	X ≥ 3.00	Very Suitable
$Mi + 1.Sbi > X \ge Mi$	$3.00 > X \ge 2.50$	Suitable Fair
$Mi > X \ge Mi - 1$. Sbi	$2.50 > X \ge 2.00$	Less Suitable
X < Mi – 1. Sbi	X < 2.00	

Based on the survey results (n:11), BCOMM graduates have a sequence of competencies that excelence in the following aspects:



CONCLUSION

Based on the results of the tracer study, it can be concluded as follows:

- The average waiting time for graduates to get their first job after graduation is about 2 months. These results indicate that BCOMM alumni have high absorption.
- Most of the BCOMM alumni work in accordance with the field of study they studied during their studies and most of them work in local private company.
- Based on the survey results, the majority of graduates get job information through mass media/internet and job fair, it would be better if the role of the university's career development center can be enhanced